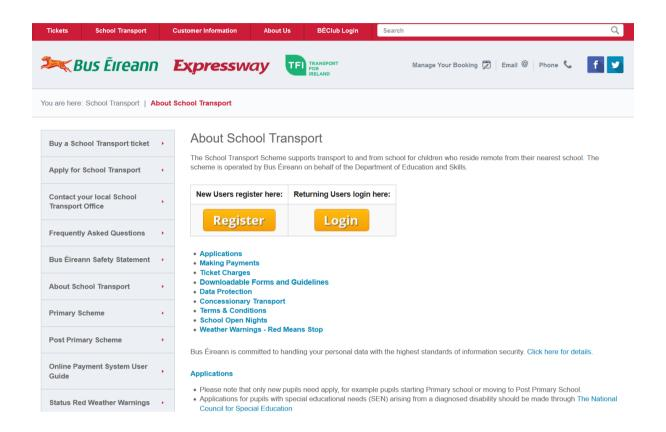
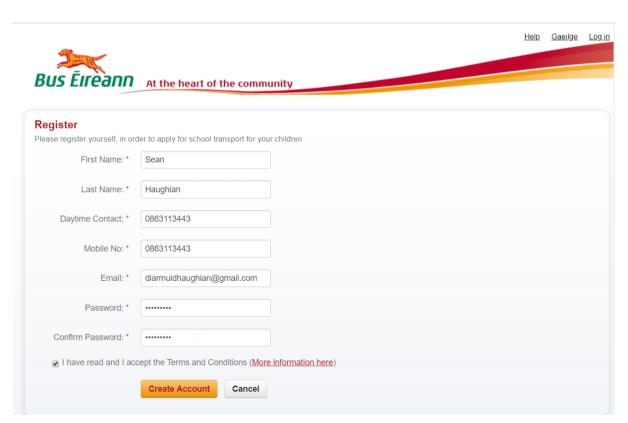
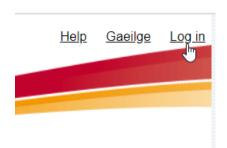
# Screenshots for Bus Eireann Application - Including Issue Identification

https://www.buseireann.ie/inner.php?id=257





Password: \* The Password must be at least 8 characters long including at least one uppercase letter, at least one lowercase letter and at least one number.





· You are already registered in the system. Please sign in or request a new password.







### Information

To complete the registration process open the most recent email from Bus Eireann and click on the link provided.





## Different and inconsistent use of colours

## **School Transport**

Welcome to the online system for School Transport applications.

#### Register

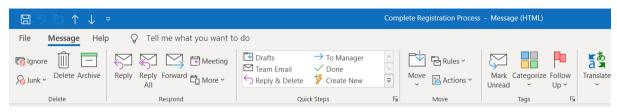
You can read more about the online system here:

Details about the online system for applications and payments



For the best user experience you should make online payment using a PC or laptop as the system is not optimised for use on mobile devices, e.g. smartphone or tablet.

## Email Subject Line not very informative:



## **Complete Registration Process**



Hello Sean Haughian,

To complete the registration process click on this link  $\underline{ https://schooltransport.buseireann.ie/Account/RegisterConfirmation/W5yviilkzW4oiT2f \ Q5AEg2}$ 

Best regards,

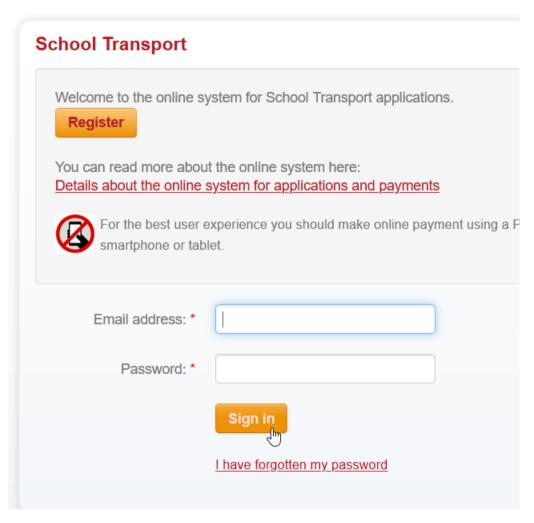
Bus Eireann-Irish Bus, cuideachta ghniomhaiochta ainmnithe, faoi theorainn scaireanna, claraithe in Eirinn ag Chloch Leathan, Baile Atha Cliath 7. Uimh. 119570 Uimh. CBL. 4812850M Bus Eireann-Irish Bus, a designated activity company, limited by shares, registered in Ireland at Broadstone, Dublin 7. No 119570 Vat No. 4812850M



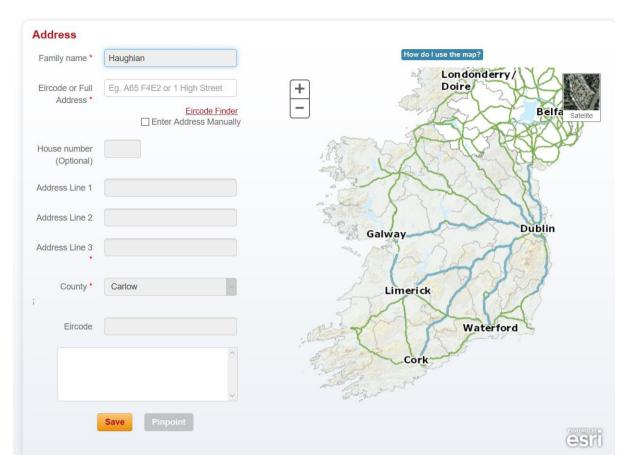
## Thank you

You have completed the registration process. You can now logon to the system.

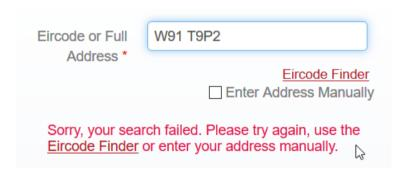




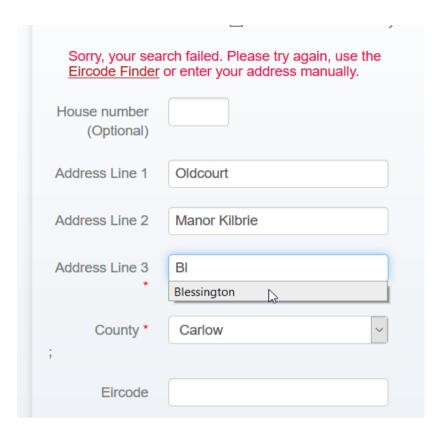
The button colours should differentiate based on the required action, and not have the same colour.



Not Clear why I am here and what I am required to.



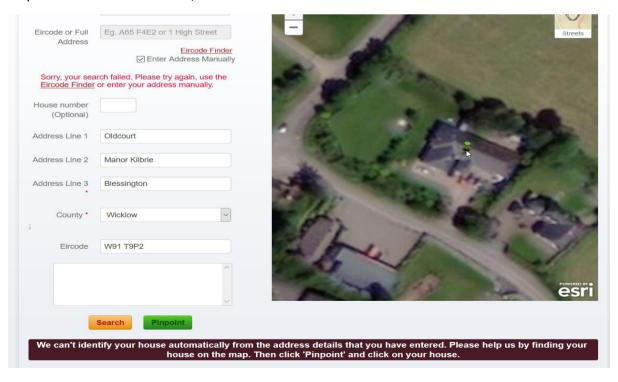
Checking the Eircode Finder, discovers the Eircode but system does not sync,
Autofill is good here:



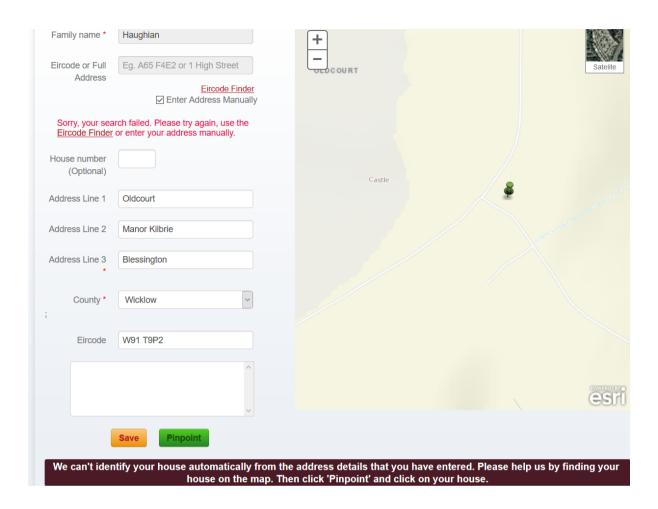
User had to scroll down the page to see this message, should a pop up not appear:



Pinpoint is now on the address, but what does the user do next?



However, user the Satellite view (Satellite is spelt wrong), the user is able to select the House, see:



However, the user is unsure what to do next? It is unclear. The Search button:



Has changed to:



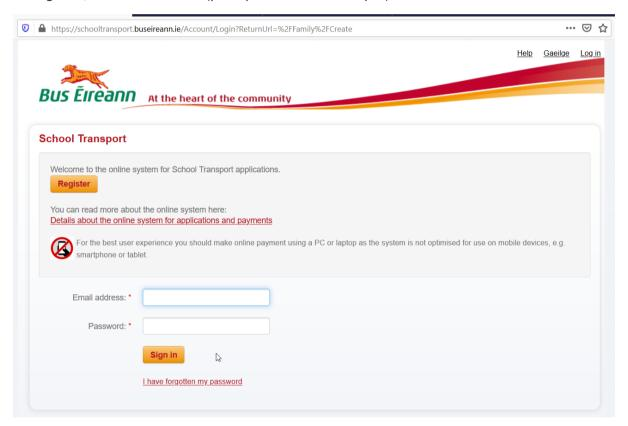
Save – but what does the user do next?

This message still appears:



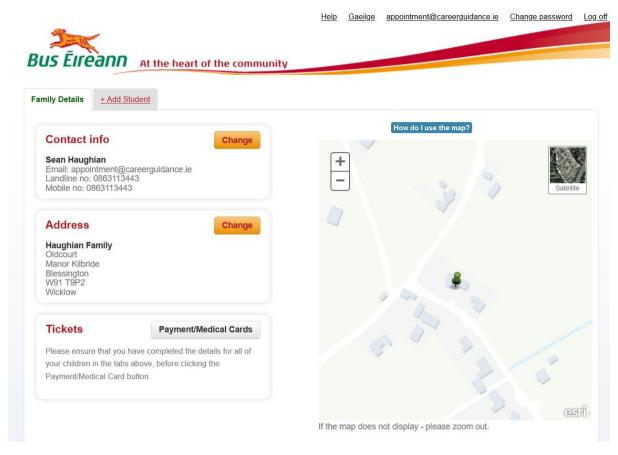
Even when the location has been found? Adding to the confusion.

Hitting Save, threw the user out (perhaps user idle time elapse):



The user logs back in and lands straight on the Address Page – again, not informing the user what to do and why they have to do it.

The user pinpoints the location and hits Save, the next landing page is:

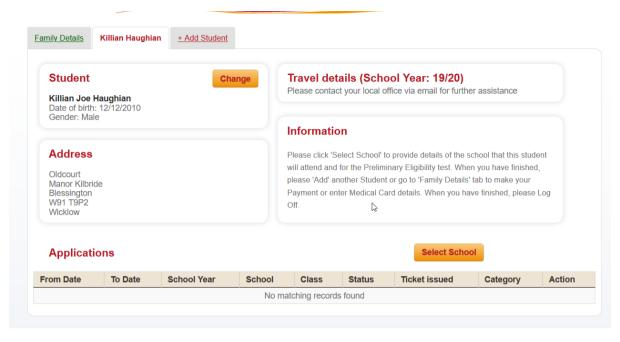


Again, the system does not tell the user where they are in the application process and must assume what the next step is. The user decides to Add Student.

Date of Birth Field, letting the user know the format in advance.



#### Student Added:



### What next?

This information tab is not prominent enough, too long in words and instructions.

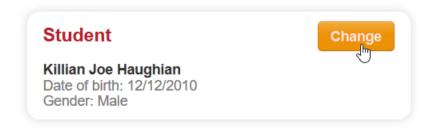
# Information

Please click 'Select School' to provide details of the school that this student will attend and for the Preliminary Eligibility test. When you have finished, please 'Add' another Student or go to 'Family Details' tab to make your Payment or enter Medical Card details. When you have finished, please Log Off.

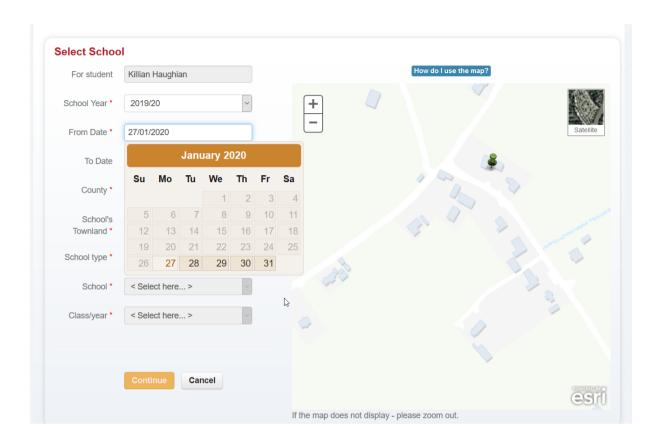
V



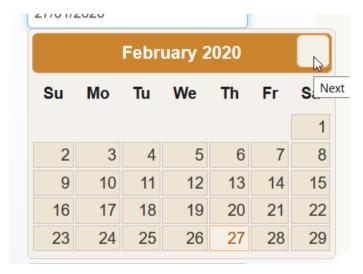
Should the colour of this button not be different than an Edit Functionality button:



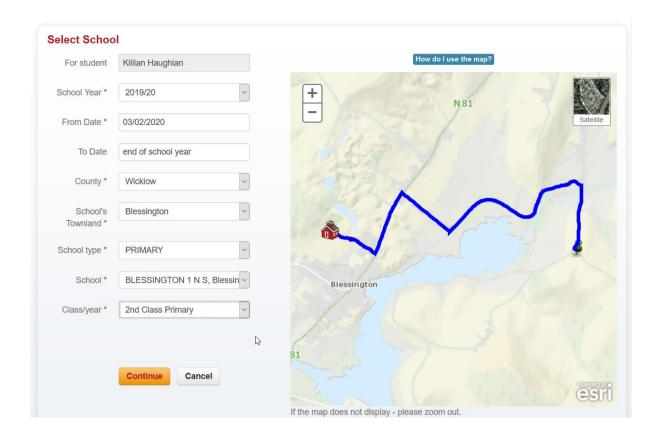
The buttons serve different functions and thus should have a different colour scheme. The user must select a school, thus the button should be a Green colour and larger in size.



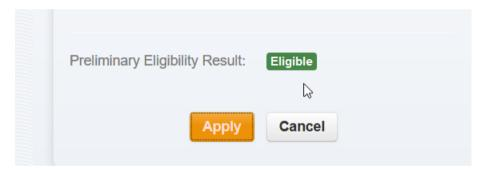
The From Date option, how does the user move to the following month or months? The user must guess:



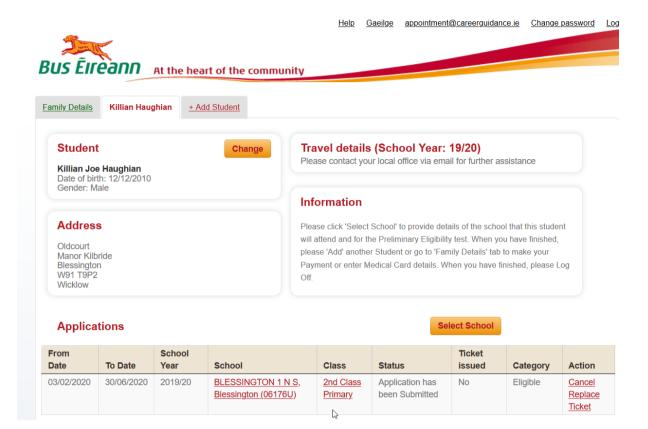
Should Saturday and Sundays be blanked out and un-selectable.



# The user is Eligible:



Apply – the button should be more descriptive. Apply and Reserve your Bus Seat?



What does the user do now? What does the user expect? There is a lack of communication.